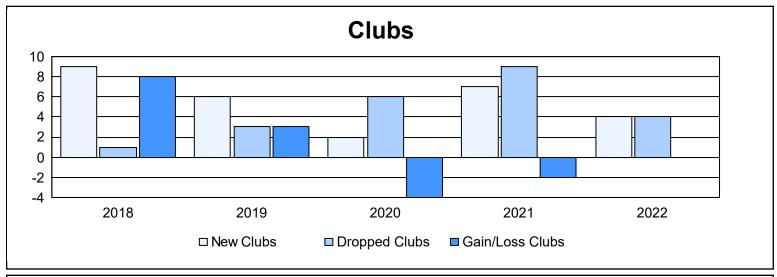
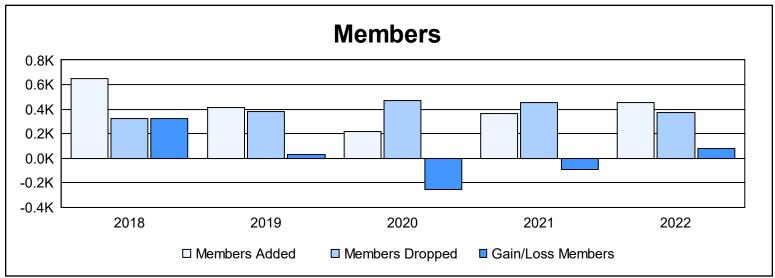
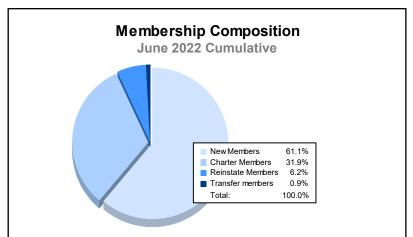
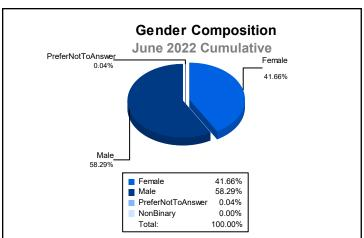
District B 3 As of June 2022 Cumulative

Year	New Clubs	Dropped Clubs	Gain/ Loss Clubs	New Members	Charter Members	Reinstate Members	Transfer Members	Total Member Added	Total Members Dropped	Gain/ Loss Members
2017-2018	9	1	8	426	214	6	6	652	326	326
2018-2019	6	3	3	244	146	17	4	411	377	34
2019-2020	2	6	-4	149	57	6	2	214	466	-252
2020-2021	7	9	-2	157	161	40	5	363	456	-93
2021-2022	4	4	0	276	144	28	4	452	374	78
Average	6	5	1	250	144	19	4	418	400	19









MBR0065 Page 2 of 2 4/10/2023 8:11:37AM